Spring 2 Week 1 Monday 22nd February:

Literacy: Pirate punch recipe This week we are going to learn a recipe for pirate punch! Today we are going to read through the recipe and then try to follow the recipe ourselves. We are going to carefully follow each step to make the punch



ily joilow each step to make the punch and then taste it for ourselves. Finally, we are going to rate the punch out of five skulls (rather than stars) and write a review. Follow Miss Webster making the punch on tapestry.

Theme: AHOY! Our new theme this half term is called 'Ahoy!' and we are starting our theme by thinking all about pirates. Today we are



going to learn about sea shanties and pirate songs. Follow the BBC link to listen to some pirate song examples. We are going to start by listening to 'When I was one, I sucked my thumb'. You are going to listen to this lots of times to learn the words and create actions to go with it.

Once you have learnt the words and created your actions, you are then going to perform it to someone else in your house. After this, you can take a look at some of the other pirate songs on the website such as 'I'm a pirate'.

Maths: Time

This week and next week we are going to explore time, through telling and reading the time to the hour, half hour, 15 minutes and 5 minute intervals. Please watch both of today's maths videos via Tapestry. The first is our maths lesson going through all three activities, the second is a 'quick fire' telling the time video.

Handwriting: 'y'


Please take a look at today's handwriting practice photo that

is uploaded Well Morday 2nd February onto y - one line please you - one line please Tapestry. Will you help me please?- write you our serience with you in.

rainbow

writing.

Spelling word of the day: Class Please practice this word in



Phonics: aw Compare the sound aw to the word or.

Sound out and blend the following words: saw, law, crawl, yawn, raw, claw, draw. Next segment and spell the following words; paw, shawl, draw, yawn. Put the sound buttons under each word. Read the sentence 'I will crawl on the lawn.' Read the tricky words could, would, should.

Additional resources and videos for today:

Literacy:

Miss Webster reading through the recipe for 'Ahoy Matey punch': Tapestry Miss Webster making 'Ahoy Matey punch' video: Tapestry

Maths:

Miss John's Maths lesson video I: Tapestry

Miss John's Maths lesson video 2: QUICK FIRE TIME: Tapestry

BBC KSI Super Movers: Telling the time: <u>https://www.bbc.co.uk/teach/supermovers/ksl-maths-telling-the-time/</u> zk4t8xs

BBC KSI Bitesize: Time: https://www.bbc.co.uk/bitesize/topics/zhk82hv

Top Marks game on time: <u>https://www.topmarks.co.uk/Search.aspx?q=telling+time</u>

Blank clock faces on the next page of this document for activity 2.

Phonics:

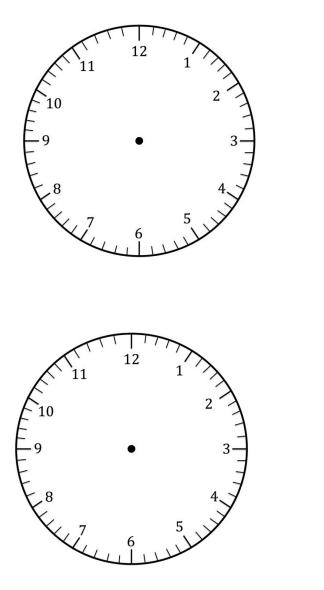
Miss Webster's phonics lesson: Tapestry Phonics play: <u>www.phonicsplay.co.uk</u>

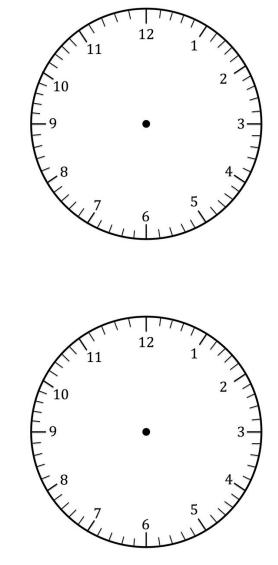
Theme:

Ahoy! Theme lesson video: Tapestry BBC Pirate songs: https://www.bbc.co.uk/teach/school-radio/primary-school-songs-pirates/zjpgvk7 More ocean themed songs to listen to and learn: https://www.bbc.co.uk/teach/school-radio/music-ksl-sun-seasong-index/zr4x2sg

Maths:

Blank clock faces for you to draw the time on the clock for activity 2 in today's maths video. Then write the time in words next to each clock face.





Literacy Ahoy Matey Punch review:

Rating:



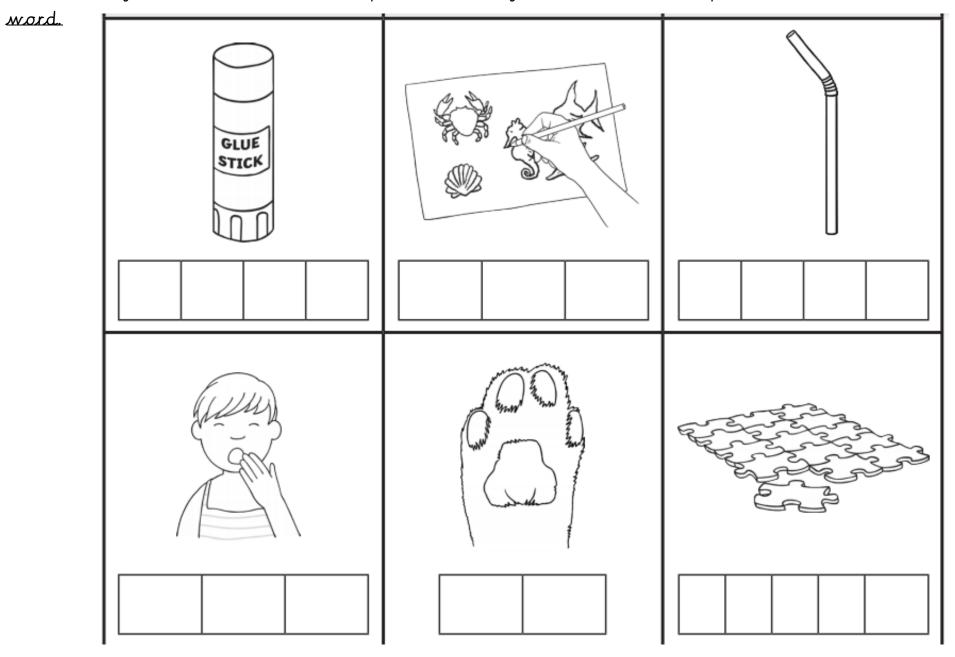
Picture of the finished punch:

How would you describe the taste of the punch?

Did you enjoy this punch? Why/why not?

Phonics

Write each of the words to label the pictures. Once finished, colour the pictures that have an 'aw'



Phonics

Real or alien word?

